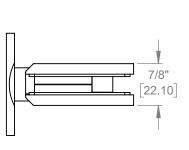
TAIGA

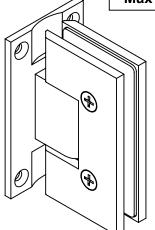
HEAVY DUTY 90° WALL/GLASS HINGE

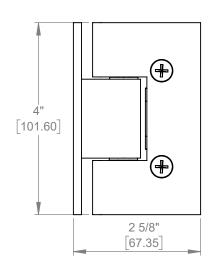


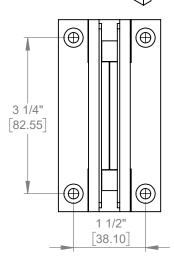
	2 Hinges	3 Hinges
Max Door Width	36"	36"
Max Door Weight	110 lbs	150 lbs



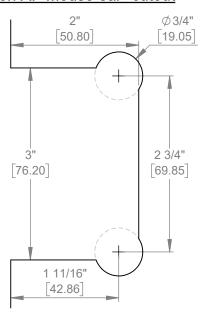






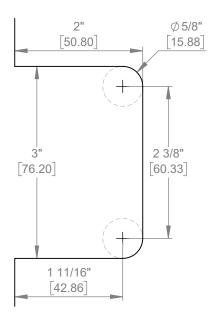


Option A: "Mouse ear" cutout



Cutouts provide 1/16-1/4" clearance between glass and wall

Option B: Rectangular cutout



MATERIALS

Solid brass body, stainless steel fasteners and springs, and clear polyurethane gaskets.

FEATURES

- -Removable steel pins within hinges allow choice between "mouse ear" and rectangular glass cutouts
- -Integrated clear gaskets are compatible with 3/8" and 1/2" glass
- -Reversible pivot pin can be set to close at 90° or offset the close position 5° inward (see portalshardware.com/technical for instructions)
- -Self-closing from ~25°
- -Scalloped recess in backplate minimizes wall-to-glass gap

CARE

Portals products should be cleaned with water and dried with a soft cloth. Use of harsh or abrasive chemicals may harm finish and will void the warranty.